

WE CARE, WE PERFORM, WE DELIVER!



Madrid MidCap Conference Intermonte

23 Novembre 2023 – Virtual Edition







Today's presenters



Andrea Pizzarulli

Co-founder and **Chief Executive Officer**



Letizia Galletti

Chief Financial Officer Investor Relation Director





Agenda

- Technology & Core Business overview
- Key Messages 1H2023 & 9M2023
- Strategic approach
- Financial review





Agenda

- Technology & Core Business overview
- Key Messages 1H2023 & 9M2023
- Strategic approach
- Financial review



Andrea Pizzarulli

Co-founder and Chief Executive Officer





Introducing Civitanavi Systems' inertial systems

<u>Our Vision</u>: Civitanavi Systems' vision is to be the technology powerhouse for inertial stabilisation and navigation solutions, enabling the future of mobility



Navigationrelative position and orientation



Stabilisationautomatic stabilisation for safety and function



Multiplatform-friendly appropriate for aerospace & defense or industrial purposes

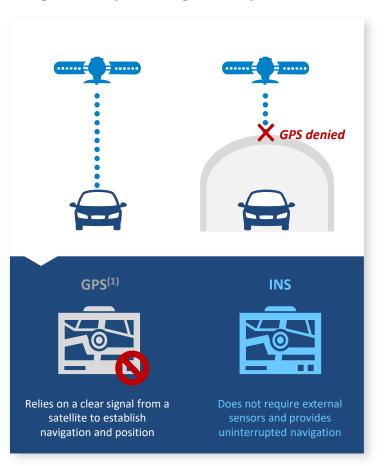







Why GPS simply isn't enough

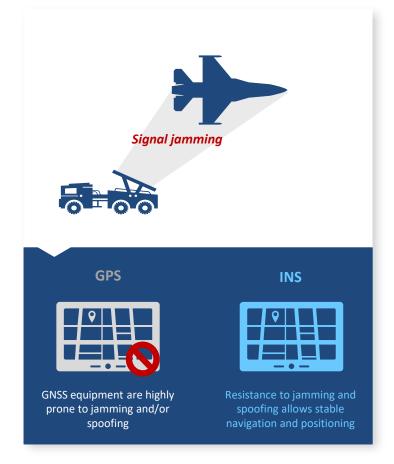
Navigation and positioning reliability



Stabilisation under harsh environments



Immune to jamming / spoofing







Input – aircraft has attitude, heading, and position

Solutions at every price

Various grades and accuracy levels at different price points

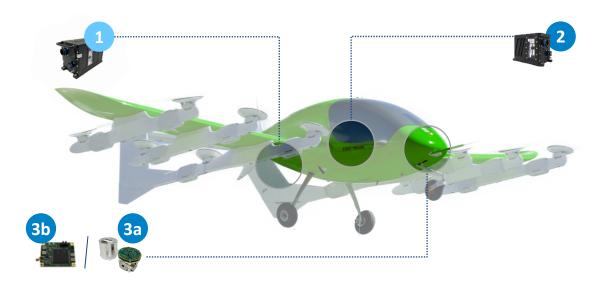
Price



Accuracy

Two key functions of an inertial system

Stabilisation and navigation



Navigation

The INS precisely calculates speed and direction of the aircraft under adverse conditions without external data

Stabilisation

The IMU provides fundamental measures to the flight control system that drives the various aircraft surfaces





Unique position serving an unserved segment of the market

	Market share Direct competitors of Civitanavi Systems	ITAR-free / US content free Exempt from strict export controls	True solid state for safety-critical applications High-performance, non-mechanical gyros	Stabilisation suitability Technology suitable for both stabilisation and navigation		
Honeywell	Leading	*	*	*		
NORTHROP GRUMMAN	Leading	×	√	\checkmark		
SAFRAN AEROSPACE-DEFENCE-SECURITY	Leading	✓	*	✓		
THALES	Niche	\checkmark	×	×		
© A	Niche	√	*	√		
iXblue	Niche	✓	*	\checkmark		
KVH	Niche	*	×	√		
emcore [®]	Niche	×	×	\checkmark		
© CIVITANAVI SYSTEMS®		✓	✓	✓		





Agenda

- Technology & Core Business overview
- Key Messages 1H2023 & 9M2023
- Strategic approach
- Financial review



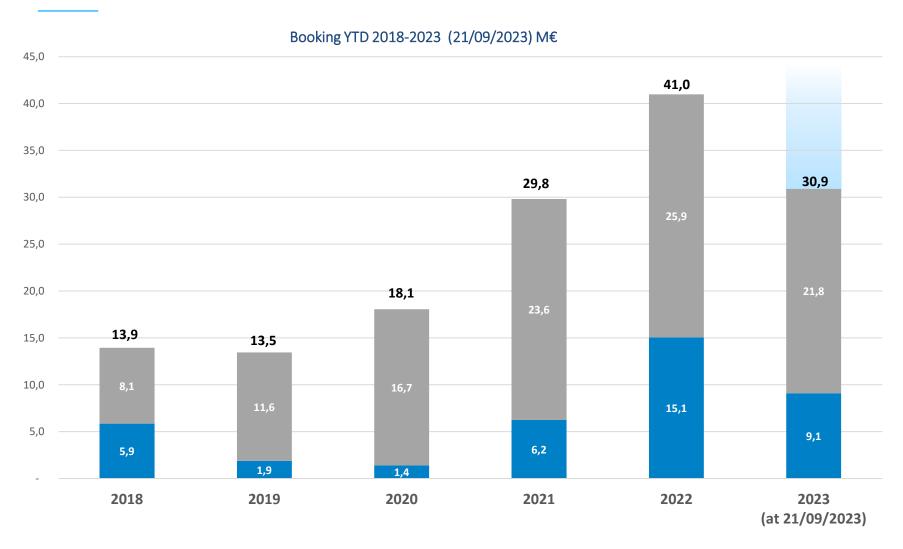
Andrea Pizzarulli

Co-founder and **Chief Executive Officer**





Business Outlook - Booking progression over time 2018-2023



Business Outlook - New customers

- Civitanavi Systems is committed to customer satisfaction and growing business through strategic product development and M&A described.
- Civitanavi Systems goal is to never lose a customer and to gain at least 3 new clients every year





International presence – Local Engineering & Operations

Pedaso, FM -Headquarters 153 FTEs¹





Ardea, RM



Turin, TO



Milan, MI













for GNSS and INS

technologies

Engineering activities Engineering activities for MEMS technologies, especially

accelerometers



- Commercial and design activities
- Future goal of expanding production



New HQ in Porto Sant 'Elpidio on recently purchased building



- Administrative offices, commercial structure, main research and development centre, prototyping and industrial plants
- Fibre optic coils manufacturing, IMU assembly and calibration

- System architectures, software and hardware design
- Mainly dedicated to the development of activities in the aerospace field
- System architectures, software and hardware design and commercial activities
 - Mainly dedicated to the development of activities in the aerospace field

Civitanavi's **Engineering resources** within Polytechnic of Milan





Civitanavi Systems Ltd activities related to Civitanavi Systems S.p.A.

Civitanavi Systems S.p.A. announces early termination of convertible loan agreement signed by Civitanavi Systems Ltd into shares of CNS S.p.A.

PRESS RELEASE

CIVITANAVI SYSTEMS S.P.A: ANNOUNCES EARLY TERMINATION OF CONVERTIBLE LOAN AGREEMENT SIGNED BY CIVITANAVI SYSTEMS LTD INTO SHARES OF CNS S.P.A.

Pedaso (FM), May 31th 2023 - Civitanavi Systems S.p.A. (EURONEXT - CNS.MI) (the "Company" or "CNS"), announces that Civitanavi Systems Ltd, the Company's majority shareholder, has today signed the early closure agreement relating to the loan convertible into shares amounting to EUR 5,063,000, which was signed and announced on December 6, 2022.

Following the full subscription of the shares, the percentage of CNS's share capital held by the lender, which already held a 0.98% stake in the share capital, is now 5.09% of the same.

Civitanavi Systems Ltd therefore holds a 66.21% stake in the share capital of CNS, while the free float reaches 33.79%, benefiting the stock's liquidity.

Stock option Plan of Civitanavi Systems Ltd (major shareholder of CNS SPA)

PRESS RELEASE

CIVITANAVI SYSTEMS S.P.A.: EMPLOYEES EXERCISE OPTIONS UNDER THE CIVITANAVI SYSTEMS LTD STOCK OPTION PLAN

Pedaso (FM), March 13th, 2023 - Civitanavi Systems S.p.A. (EURONEXT MILAN, CNS) leading Italian manufacturers of inertial navigation, georeferencing and stabilization systems (the "Company") announces that on 10th and 13th March 2023 the transfer of shares of the Company to some of its employees was finalized as a result of the exercise of a stock incentive plan (the "Plan") implemented by Civitanavi Systems Ltd, the main shareholder to date holding 70.3 percent of the share capital.

The Plan originally provided for the granting of option rights to subscribe for shares in Civitanavi Systems Ltd representing 5.4 percent of the share capital exercisable at a symbolic price of CHF 1 per share. The options under the Plan became fully exercisable upon the successful completion of the company's listing process on Euronext Milan.

The Plan was subsequently amended on February 1, 2023, to provide in favour of the beneficiaries the right to receive, free of charge, shares of the Company in lieu of the shares of Civitanavi Systems Ltd., also in view of the low liquidity of the latter.

The beneficiary employees of the Plan then fully exercised the option rights thus amended, obtaining in assignment 1,290,000 for a total value of Euro 4,450,500 calculated on the closing market price as of January 31, 2023, equal to Euro 3.45 per share.

In accordance with current tax regulations, the Company has acted as a tax withholding agent in view of the close connection between the granting of rights under the Plan and the work performed by employees in favour of the same.





Important strategic progresses – A new market opportunity for Civitanavi









PRESS RELEASE

CIVITANAVI SYSTEMS FINALIZES AGREEMENT TO INVEST IN THE CAPITAL OF PV-LABS, A LEADER IN ADVANCED IMAGING SYSTEMS

Pedaso (FM), 5th May 2023 – Civitanavi Systems S.p.A. (EURONEXT MILAN, CNS), leading Italian manufacturers of inertial navigation, georeferencing and stabilization systems, announced today finalization of the agreement for CNS to purchase a minority stake of 30 percent in PV-Labs Ltd for 2.5 million USD. The agreement includes a call option to purchase the remaining 70 percent ownership which can be exercised in 5 years. The contract is in line with the terms of the binding letter announced in a press release dated Jan. 30, 2023.

PV-Labs is an SME founded by Mark Chamberlain (former founder and CEO of WESCAM Inc, now L3Harris WESCAM) who designed a unique line of Airborne ISR&T products, based on PV-Labs' new patented stabilization technique for gimbals, called "Fifth-generation Advanced Stabilization Technology," or "FAST," to meet the growing demand for high-performance ISR&T products worldwide, organically and through licensing to other players in ISR&T to meet localization and other market demands.

The key components of PV-Labs FAST technology are the inertial sensors, now produced by CNS. This enables the production of a scalable ISR+T product family with the highest performance, smallest size, weight and lowest cost in its class.





Honeywell, Civitanavi Systems launch new inertial measurement units

Honeywell and Civitanavi Systems after signing a co-investment contract for profit ad cost sharing of HG2800 IMU, are now launching the commercialization of this product in defined markets.









Civitanavi Systems and Hanwha Systems signed a MOU

 Civitanavi Systems and Hanwha Systems signed a memorandum of understanding to collaborate on inertial systems and GNSS products for legacy and next generation products and platforms



Andrea Pizzarulli (CEO of Civitanavi Systems) and Charlie SC Eoh (CEO and President of Hanwha Systems) during the signing ceremony






ESG progresses

Civitanavi Systems' commitment:

- Sustainability Report 2022 approved by Board of Directors on 27 June 2023
- Company's first ESG-related reporting document
- Prepared on a voluntary basis and not subject to limited review by an independent auditing firm
- Commitment and contribution to the United Nations Agenda 2030 and Sustainable Development Goals (SDGs):



Relevant milestones reached by Civitanavi:

Environmental:

- conversion of energy profile to supply electricity from renewable sources: in 2022 agreements were signed with Guarantee of Origin (GO) certifying the origin of the sources used to produce renewable energy and therefore registering an increase in the incidence of renewable sources to 50% of the total energy consumed;
- building a photovoltaic plant by the end of 2024.

Social:

- Professional and training development of people;
- Corporate welfare system to promote wellbeing of employees and to contribute to welcome new generations (organizational solutions to reconcile work and lifetimes, collective health insurance policy).

Governance and economic value creation:

- Establishment of Remuneration and Appointments Committee and Control and Risk Committee
- Adoption of Model 231 and Code of Ethics
- Positive economic trend resulting in economic value distributed (75%) to suppliers and employees and technological innovation of products and services (effort roughly 5% of total revenues).
- In July 2023 Civitanavi has agreed a new loan, with a primary credit institution, which grants a reduction of the interest rate applied if compliant with covenants ESG-related.





Agenda

- Technology & Core Business overview
- Key Messages 1H2023 & 9M2023
- **Strategic approach**
- Financial review



Andrea Pizzarulli

Co-founder and **Chief Executive Officer**





GCAP (Global Combat Air Programme) - TEMPEST

- UK-Italy-Japan sixth generation fighter "Systems of Systems" Tempest
- Civitanavi Systems and Pv-Labs (minority investment) are both supporting Tempest

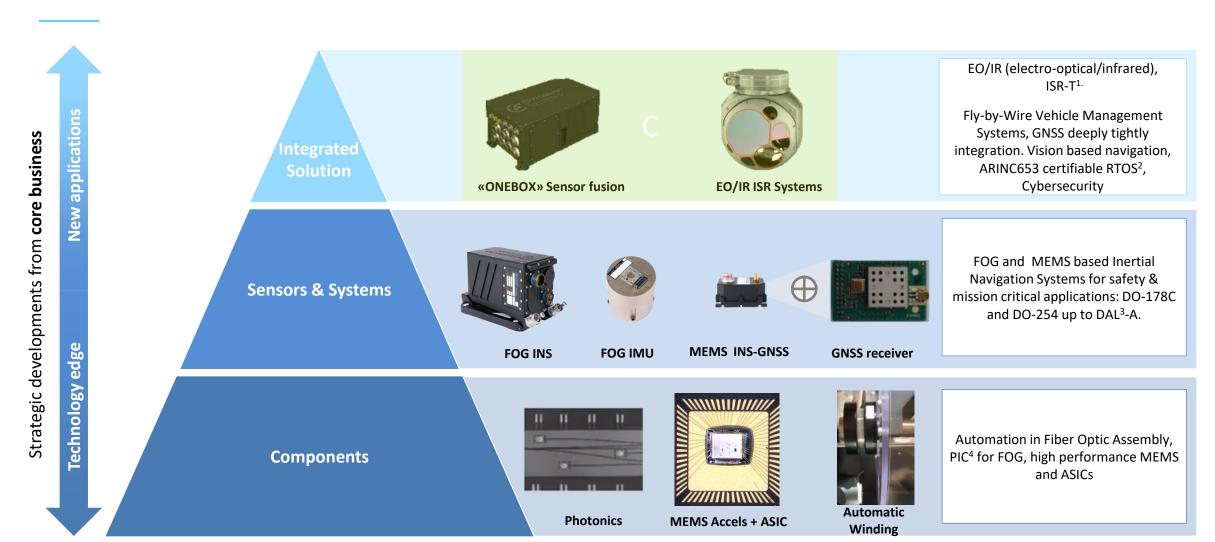








Strategic approach – Enabling Technologies



Notes

- Intelligence, Surveillance, Reconnaissance and Targeting
- Real Time Operating Systems

- Design Assurance Level
- Photonic Integrated Circuit



Starting point

Integrated solution for flight control



Conceived for Vehicle Management Applications

Triple Redundant Architecture

Embedded inertial sensors suitable for both Stabilization and Navigation

Open Architecture (customer programmable) on ARINC653 compliant certifiable RTOS

Cyber secure

Chip Atomic Scale Clock and Ultra tight integrated GNSS





5 x Quartz XL

5 x MEMS IMU



Sensors data Maintenance fusion Commands management Flight control

system

Steering and braking

Collision avoid

Platform health management

Propulsion

Flight management system

ARINC 653 safety-critical avionics real-time operating systems (RTOS)



Civitanavi proprietary embedded functions

Diagnostic



OEM custom functions





Agenda

- Technology & Core Business overview
- Key Messages 1H2023 & 9M2023
- Strategic approach
- **Financial review**



Letizia Galletti

Chief Financial Officer Investor Relation Director





Good 1H2023 and 9M results, delivering strong performance

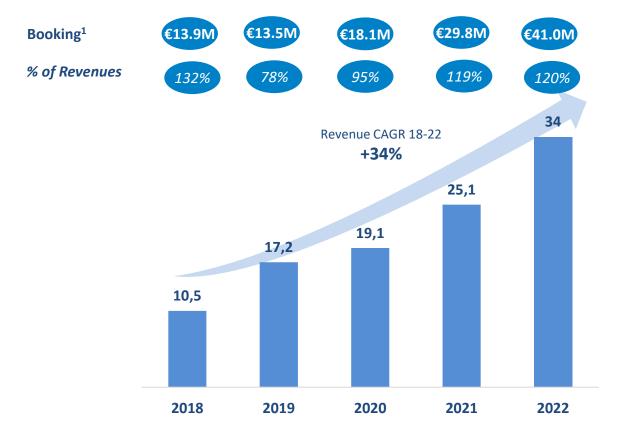
- Continued strong demand for our products supports growing top line
 - 1H: Total Revenues at 21.7M€, up 60% YoY
 - 9M: Operating revenue at 32,6M€, up 64% YOY
- Strong commercial activity,
 - 1H: Backlog at 33.3M€
 - +37% vs YE2022 (34,3M€)
 - +66% vs 1H2022 (20,08M €)
 - 1H Order intake ("Booking") of 24.7M€ with Book to Bill of 1.2x
 - 9M Order intake ("Booking") of 32.1M€ and 34.5M€ on Novembre 7, 2023
- Profitability
 - 1H EBITDA ADJ at 4.4M€, up 12% YoY
- Cash flow trend
 - 1H FCF at -11.0M€ vs +6.2M€ in 1H22 (net of Capital injection)
- Guidance confirmed: Total Revenue in the range 42-46M€ and Ebitda adj margin c.29%





Strong total revenue growth

Total revenue 2019-2022 (€M)



Key Comments 2019 - 2022

- Revenues in 2022 up c.37% YOY and a good proxy of the company growth trend is the 2018-22 CAGR of c. 34%
- Strong growth in 2022 booking, driven by the Company's ability to turn opportunities into actual revenues
- Total booking 18-22 / total revenues 18-22 = 109%

Key Comments 2023

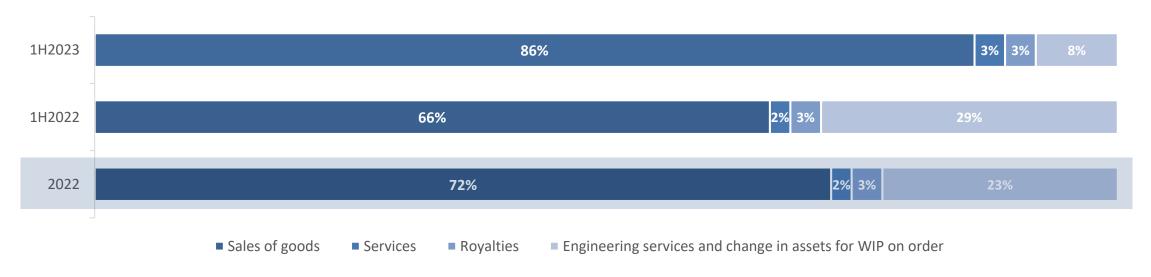
- Operating revenue 1H2023 21.2M€ +58% of 1H2022 which was 13.4M€ with an increase in 1H2022 vs 1H2021 of +34%
- Operating revenue 9M2023 32,6M€, up 64% YOY
- 1H Order intake ("Booking") amount to EUR 24.7M€ with book to bill 1,2 (1H2022 14.3M€)
- 9M Order intake ("Booking") of 32.1M€ and 34.5M€ on Novembre 7, 2023





Diverse revenue streams on Operating revenue (1/2)

Revenue stream composition



in EURO thousands	1H2023	%	1H2022	%	Var % YoY
Revenues from sale of goods	16,316	86%	8,140	66%	100%
Revenues from «Service»	512	3%	260	2%	97%
Revenues from royalties	519	3%	313	3%	66%
Revenues from engineering services	842		262		
Change in Assets for work in progress on order	764		3,383		
Revenues from engineering services and Change in Assets for work in progress on order	1,605	8%	3,645	29%	(56%)
Total Operating revenues net of the change in FP/SFP inventories	18,952	100%	12,359	100%	53%
Change in FP and SFP inventories	2,240		1,046		114%
Total Operating revenues	21,192		13,404		58%

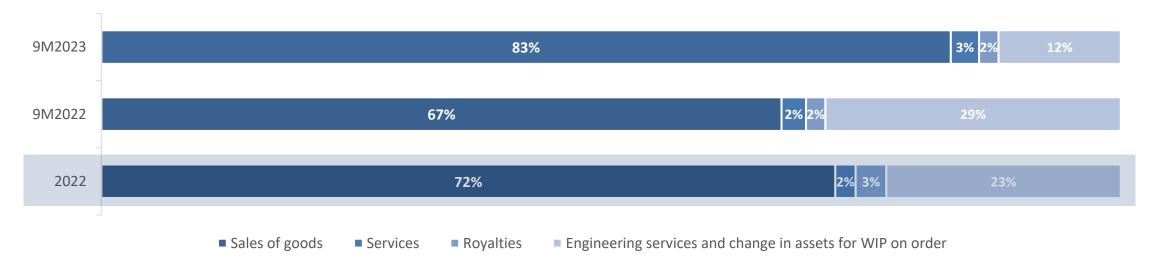
- Excellent performance of the revenues from sale of goods (+100% vs 1H2022) mainly due to sale of navigation system kits, significant increased since 2020.
- Slowdown of the revenues from engineering services (-56% vs 1H2022): specifically, sales planning for 2023 projected a slowdown in engineering services revenues in the first half of the year and a realignment in the second half.





Diverse revenue streams on Operating revenue (2/2)

Revenue stream composition



in EURO thousands	9M2023	%	9M2022	%	Var % YoY
Revenues from sale of goods	25,204	83%	12,417	67%	103%
Revenues from «Service»	842	3%	445	2%	90%
Revenues from royalties	573	2%	353	2%	62%
Revenues from engineering services	1,025		441		
Change in Assets for work in progress on order	2,602		4,951		
Revenues from engineering services and Change in Assets for work in progress on order	3,627	12%	5.392	29%	(33%)
Total Operating revenues net of the change in FP/SFP inventories	30,246	100%	18,606	100%	63%
Change in FP and SFP inventories	2,362		1,222		93%
Total Operating revenues	32,608		19,828		64%

- Significant increase of Operating revenues mainly driven by revenues from sale of goods (+103% YoY), thanks to the boost of both divisions Aerospace and Defence and Industrial.
- Engineering services records a decrease, -33% YoY, vs to -56% from the analysis from 1H23 vs 1H22, as foreseen in business planning and forecast for the current quarter. By the way, it is improving as expected, getting to 12% of Operating revenues net of the change in finished and semifinished products inventories compared to 8% from 1H2023.





Platform-agnostic technology with variety of end markets

Aerospace and defence

Space

Launch systems



Land Military vehicles



Aeronautics Jets, Helicopters, & eVTOLs



Other

Naval surface, subsea, and guidance



Industrial Mining, Oil & Gas



Product

Operating Revenue 1H2023



IMU 30%



PETRA 5%



ARGO

10%



NAUTILUS



RIG ALIGNER - DOWNHOLE

32%

21%

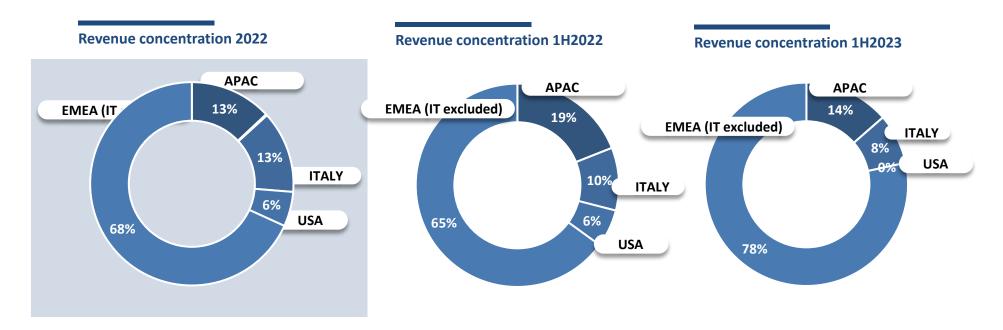
- Solid performance in all business divisions, confirming the industrial divisions after a temporary decrease in the same period from previous year
 - The trend 9M 2023 is consistent with that of 1H2023

in EURO thousands	1H2023	%	1H2022	%	Var % YoY
Aeronautics	1,923	10%	3,286	27%	(41%)
Land	892	5%	794	7%	12%
Space	5,610	30%	1,904	15%	195%
Other (Naval, Submarine, Guidance)	6,013	32%	3,139	25%	92%
Total Aerospace and Defence	14,438	76%	9,123	74%	58%
Industrial	3,952	21%	2,814	23%	40%
Other	562	3%	422	3%	33%
Total Operating revenues net of the change in FP/SFP inventories	18,952	100%	12,359	100%	53%
Change in FP and SFP inventories	2,240		1,046		114%
Total Operating revenues	21,192		13,404		58%





Diverse revenue exposure by geography



in EURO thousands	1H2023	%	1H2022	%	Var % YoY
APAC	2,564	14%	2,287	19%	12%
EMEA (Italy excluded)	14,835	78%	8,096	65%	83%
Italy	1,601	8%	1,211	10%	32%
USA	(48)	(0%)	764	6%	(106%)
Rest of the world	-	0%	-	0%	0%
Total Operating revenues net of the change in FP/SFP inventories	18,952	100%	12,359	100%	53%
Change in FP and SFP inventories	2,240		1,046		114%
Total Operating revenues	21,192		13,404		58%

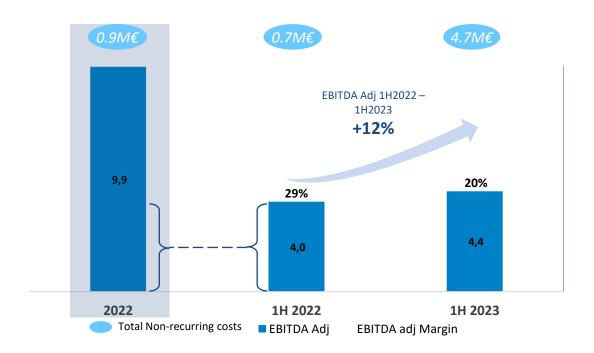
- Well diversified portfolio revenue spread across different regions
- The EMEA area maintains a significant increase in both Aerospace&Defense and Industrial division
- The trend 9M 2023 is consistent with that of 1H2023





Highly attractive margin profile – 1H2023

EBITDA Adjusted and EBITDA margin (€M)



Adjusted EBITDA 2023 (c.29%) confirmed thanks to the composition of sales that will be realigned to the normal trend in the second half of 2023, also ensuring excellent results for the current year in terms of profitability as well as increased business volume.

Key Comments

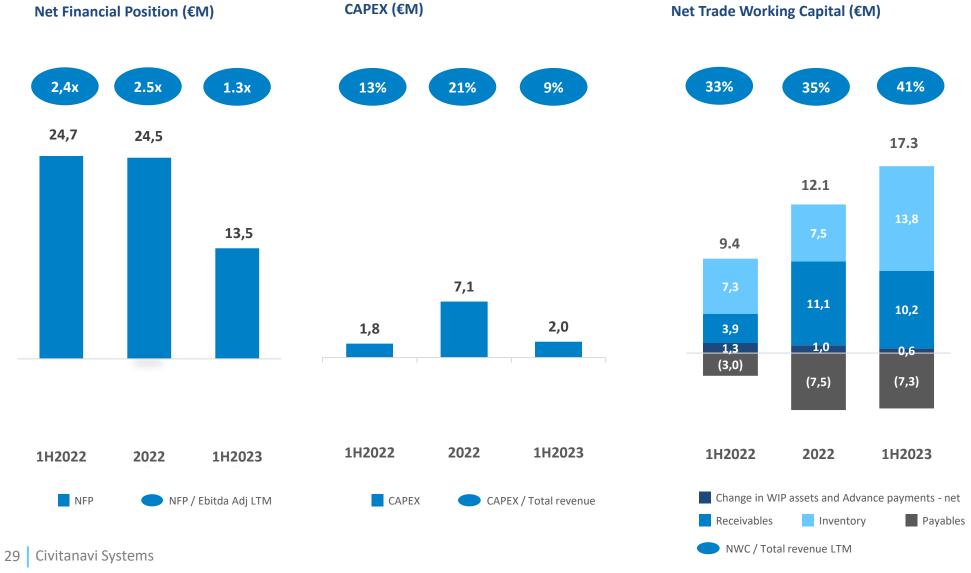
- EBITDA adjusted 1H2023 increase to Euro 4.4M€ compared to 4.0M€ from 1H2022 confirms the good profitability of the Group;
- EBITDA margin adjusted 1H2023 decrease from 1H2022 mainly attributable to the effect of the sales mix:
 - negative effect on margins due to the expected slowdown in engineering services (typically high-margin revenue stream);
 - positive effects on margins on sales of navigation system kits (sets of components that are assembled by the customer who will pay royalties to the Group) increasing from 2022;
 - positive margin not reflected in the current interim financial statements, relating to the royalties associated with the sale of the navigation system kits (components) referred to in the previous point that will be recognized in subsequent years. Specifically, the kits sold to our customer, will result in the manufacturing and selling of units by our customer that in turn trigger a royalty payment to Civitanavi. The royalties are expected to increase due to the growing trend of sales of navigation system kits, which began in 2020, thus, a significant future profitability related to this type of sale is expected.
- **EBITDA** negative for -0.2M€, down -107% YoY, mainly due to non-recurring costs:
 - 1H2023: 4,7M€ of which 4,5M€ (*) relating to stock option plan of the main shareholder and 229k€ other costs related to M&A;
 - 1H2022: 0,7M€ of which relating to part of the costs incurred for the listing on the Euronext Milan market and other residual costs.

(*) Deemed as "non-monetary" expense: (i) no financial outlay for Civitanavi, as it was financially borne by Civitanavi Systems Ltd, (ii) tax deductible for Civitanavi according to the referring accounting and fiscal principles. No increase in share capital for Civitanavi.





Solid balance sheet and financial position – 1H2023



Key Comments

- Net Financial position 1H2023 affected by absorption of Free Cash Flow for -11.0M€, vs +6.2M€, net to IPO cash collected, of 1H2022. FCF absorption mainly due to:
 - Change in NWC mainly related to change in inventory (-6.3M€) necessary to meet sales needs and deal with the "shortage" situation of electronic components;
 - Capex (-2M€) and investments: acquisition of 30% of PV Labs (-2.3M€);
 - Dividend payment (-4.0M€).
- Capex: Tangible fixed assets (0.8M€) for machinery and instruments for production area. Intangible assets, (1.2M€), mainly related to the development internal activities;
- NTWC of 1H2023 has absorbed cash for -5.3M€ mainly related to (i) increase of inventory (-6.3M€) (ii) the of trade receivables decrease (+0.8M€) and Assets for work in progress on order net to advance payments (+0.4M€); (iii) the decrease of trade payables (-0.2M€).



THANK YOU

The information contained in this document is Civitanavi Systems S.p.A. proprietary and is disclosed in confidence. It is the property of Civitanavi Systems S.p.A. and shall not be used, disclosed to others or reproduced, without the express written consent of Civitanavi Systems S.p.A.

CONTACTS

LETIZIA GALLETTI Investor Relation Director +39 0733 773648 Investorrelations@civitanavi.com





Disclaimer

Publisher Civitanavi Systems SpA Via del Progresso 5 63827 Pedaso (FM) Italy

Internet: https://www.civitanavi.com/

For the purposes of this disclaimer, this presentation (the "Presentation") comprises the attached slides, the speeches made by the presenter(s), the question and answer session and any materials distributed at, or in connection with, the

THIS PRESENTATION AND ANY OTHER INFORMATION DISCUSSED AT THE PRESENTATION IS BEING PROVIDED TO YOU SOLELY FOR YOUR INFORMATION. THIS PRESENTATION, WHICH HAS BEEN PREPARED BY CIVITANAVI SYSTEMS S.p.A. (THE "COMPANY"), IS PRELIMINARY IN NATURE AND IS SUBJECT TO UPDATING, REVISION AND AMENDMENT. THIS PRESENTATION MAY NOT BE REPRODUCED IN ANY FORM, FURTHER DISTRIBUTED OR PASSED ON, DIRECTLY OR INDIRECTLY, TO ANY OTHER PERSON, OR PUBLISHED, IN WHOLE OR IN PART, FOR ANY PURPOSE. ANY FAILURE TO COMPLY WITH THESE RESTRICTIONS MAY CONSTITUTE A VIOLATION OF APPLICABLE LAWS AND VIOLATE THE COMPANY'S RIGHTS..

This Presentation is being made available to a limited number of recipients solely for the purpose of introducing the Company. This Presentation is preliminary in nature and does not, and is not intended to, constitute or form part of, and should not be construed as, an offer to sell, or a solicitation of an offer to purchase, subscribe for or otherwise acquire, any securities of the Company, nor shall it or any part of it form the basis of or be relied upon in connection with or act as any inducement or recommendation to enter into any contract or commitment or investment decision whatsoever.

This presentation is not a prospectus for the purposes of applicable laws and regulations and it has not been approved by any authority.

To the extent applicable, the industry, competitive position and market data contained in this Presentation comes from official or third-party sources. Third party industry publications, studies and surveys generally state that the data contained therein have been obtained from sources believed to be reliable, but that there is no guarantee of the accuracy or completeness of such data. While the Company reasonably believes that each of these publications, studies and surveys has been prepared by a reputable source the Company has not independently verified the data contained therein. In addition, certain of the industry, competitive and market data contained in this Presentation come from the Company's own internal research and estimates based on the knowledge and experience of the Company's management in the market in which the Company operates. While the Company reasonably believes that such research and estimates are reasonable and reliable, they, and their underlying methodology and assumptions, have not been verified by any independent source for accuracy or completeness and are subject to change without notice. Accordingly, undue reliance should not be placed on any of the industry or market data contained in this Presentation.

Certain information in this Presentation is based on management estimates. Such estimates have been made in good faith and represent the current beliefs of relevant members of management. Those management members believe that such estimates are founded on reasonable grounds. However, by their nature, estimates may not be correct or complete. Accordingly, no representation or warranty (express or implied) is given that such estimates are correct or complete.

Neither the Company nor any of their direct or indirect shareholders, partners, directors, officers, employees, agents, other representatives, consultants, legal counsel, accountants, financial or other advisors, auditors, , subsidiaries or other affiliates or any other person acting on behalf of the Company (collectively, the "Representatives") makes any representation or warranty, expressed or implied, as to the truthfulness, fairness, quality, accuracy, relevance, completeness or sufficiency for any purpose whatsoever of any information contained in this Presentation. By attending or otherwise accessing this Presentation, you acknowledge and agree not to be entitled to rely on the fairness, quality, accuracy, relevance, completeness or sufficiency for any purpose whatsoever of the information contained herein (or whether any information has been omitted from the presentation) and that the Company will have any liability relating to, or resulting from, this Presentation, its inaccuracy or incompleteness, or the use of, or reliance upon, this Presentation.

Neither the Company nor any of its hare holders, financial or other advisors mandated by the Company, nor any other manager, their respective subsidiaries, affiliates or associated companies, or any of such person's respective directors, officers, employees, agents, affiliates or advisers: (i) accepts any liability whatsoever arising directly or indirectly from the use of this Presentation and/or (ii) undertakes any obligation to update the Company's view of such risks and uncertainties or to publicly announce the result of any revision to the forward-looking statements made herein, except where it would be required to do so under applicable law. No reliance may be or should be placed by any person for any purposes whatsoever on the forward-looking statements contained in this Presentation.

By reading, attending or otherwise accessing the Presentation, you acknowledge and agree that you will be solely responsible for your own independent evaluation and assessment of the Company and of the information contained in this Presentation and will rely solely on your own judgment and that of your qualified advisors in evaluating the Company and in determining the desirability of the possible acquisition of an interest in the Company. Recipients should not construe the contents of this Presentation as legal, tax, regulatory, financial or accounting advice and are urged to consult with their own advisers in relation to such matters.

This Presentation may include statements that are, or may be deemed to be, forward-looking statements, Forward-looking statements typically use terms such as "believes", "projects", "anticipates", "expects", "intends", "plans", "may", "will", "would", "could" or "should" or similar terminology. Any forward-looking statements in this Presentation are based on the Company's current expectations and, by their nature, forward-looking statements are subject to a number of risks and uncertainties, many of which are beyond the Company's control, that could cause the Company's actual results and performance to differ materially from any expected future results or performance expressed or implied by any forward-looking statements. Statements contained in this Presentation regarding past trends or activities should not be taken as a representation that such trends or activities will continue in the future. You are cautioned not to place undue reliance on the forwardlooking statements contained herein, which are made only as of the date of this Presentation. Except where otherwise indicated, this Presentation speaks as of the date hereof and the information and opinions contained in this Presentation are subject to change without notice and do not purport to contain all information that may be required to evaluate the Company. The information in this Presentation is in preliminary form and has not been independently verified. The Company, and its Representatives undertake no obligation to provide the recipients with access to any additional information or to update or revise this Presentation or to correct any inaccuracies or omissions contained herein that may become apparent. To the fullest extent permissible by law, such persons disclaim all and any responsibility or liability, whether arising in tort, contract or otherwise, which they might otherwise have in respect of this Presentation. Recipients should not construe the contents of this Presentation as legal, tax, regulatory, financial or accounting advice and are urged to consult with their own advisers in relation to such matters.

This Presentation may include projections. Any projection or forecast in this document is based on estimates and assumptions, described in this document, about future events and, as a consequence, is subject to a significant economic and competitive uncertainty and other contingencies, none of which can be predicted with any certainty and some of which are beyond the Company's control. Each recipient of this document should be aware that these projections do not constitute a forecast or prediction of actual results and there can be no assurance that the projected results will be realized or achieved, and actual results may be higher or lower than those indicated, None of the Company nor any of their respective securityholders, directors, officers, employees, advisors or affiliates, or any representative or affiliates, assumes responsibility for the accuracy of the projection presented herein.

